SP112 Series



Features :

- 7" & 10" Touch Screen
- Ethernet / Serial Communication
- User Management
- Recipe Management
- Data Logging Functionality
- Update Program by USB Flash
- Multiple Communication Protocols
- In-Built Symbol Library

Display Specifications

Туре	7" & 10" Touch Screen (65536 colors)
Resolution	800 x 480 Pixels for 7", 1024 x 600 Pixels for 10"
Display Size	7" & 10" Diagonal
Backlight	LED

Resistive

Front Panel

Functional Specifications

Programming Method	Windows based software for HMI configuration.
Memory	128MB Flash + 64MB DRAM
Data logging	Yes
Recipes	Yes
Alarms	Yes
Password	Yes
Hardware RTC	Yes
Ingress Protection	IP65

Mechanical Specifications

Dimensions (W x H x D) mm	203 x 149 x 32mm for 7" & 273 x 193 x 32 for 10"
Panel Cutout (W x H) mm	192 x 138mm
Mounting	Panel mounting
Weight	720 gms for 7" & 920 gms for 10"

Environmental Conditions

Temperature	Operating : 0 to 50°C Storage : -20 to 60°C
Humidity	95% RH

Communication

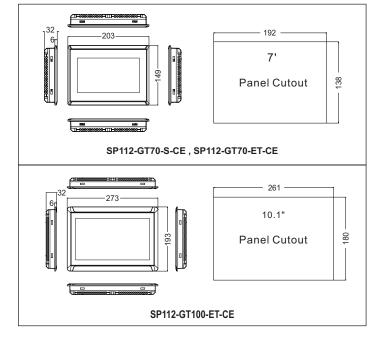
Serial		RS485 RS232
Ethernet	ETH PORT :	10M / 100M Self Adaptation
USB	USB Port :	USB 2:0

Ratings

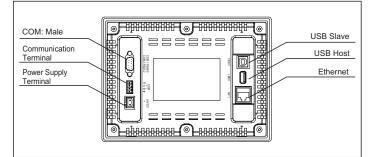
Power	Supp	ly V	oltage
-------	------	------	--------

24V DC, 0.3A

Dimension (All Dimensions are in mm)

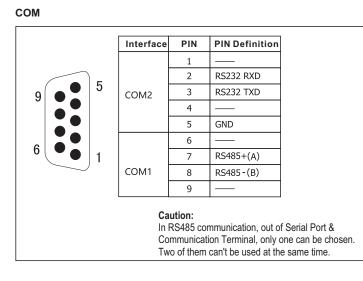


External Ports



SP112 Series

ATSEL HMI (Human Machine Interface)



Terminal

Communication Terminal is a 4 pin removable terminal, which supports RS485 communication. A built-in 120 ohm resistance is used for longer distance communication (more than 300-meters), user can manually short Pin 1 & Pin 2 to suppress communication interference.

	Port	PIN	Pin Definition	Remarks	
		1	R	120Ω Terminal resistance	
	00144	2	RS485 +	(A)	
	COM1	3	RS485 -	(B)	
·i⊢		4	PE	Shield ground	
Image: Second					
Flexys Rail DIGIX-B					

Ethernet

Self- adapted Ethernet Port on the back of the SP112. 10M / 100M		
Connection	Standard Ethernet Port Connection (RJ45 Direct Connection Cable / RJ45 Cross Wire)	
Terminal Function	Communicates with PLC, PC by Ethernet Port	
	Multiple HMI Online	

Remarks: Default IP is 192.168.1.100

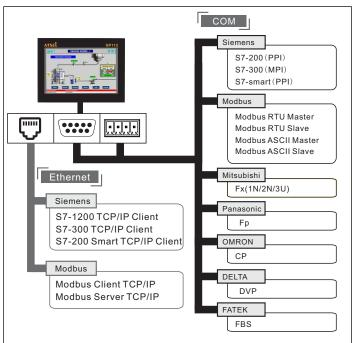
USB Host Port

Connection	Insert USB Disk
Terminal Function	Firmware Update, Firmware Configuration and Date Download

USB Host Port

Connection	Common USB Cable to Connect with PLC
Terminal Function	Upload and Download the User Configuration Program

Device Interfacing



Ordering Information

Product Code	Description
SP112-GT100-ET-CE	10" Touch screen HMI with Ethernet & Serial Ports
SP112-GT70-ET-CE	7" Touch screen HMI with Ethernet & Serial Ports
SP112-GT70-S-CE	7" Touch screen HMI with Serial Ports